Timing Mode: **DELAY ON BREAK** Category: **TIMER WITH RELAY**

Series: TNML

PLUG-IN RELAY TIMER, IC DIGITAL



PELCO COMPONENT TECHNOLOGIES • 855 227 3526



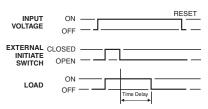
TNMLTimers

The TNML Delay on Break meets the needs of customers who require IC digital timing circuits with octal, magnal round and QC bases for plug-in installation. The units are available in SPDT and DPDT relay forms up to 10 amp with fixed or adjustable time periods.

Timing Mode

Input voltage is applied continuously. Upon closure of the normally open external initiate switch, the load is energized, and remains energized as long as it is closed. When the external initiate switch opens, the time delay is started. At the end of the time

delay, the load is de-energized, and the timer is ready for another cycle.



FEATURES

- CMOS IC digital timing
- Multi-board construction
- Relays are sealed
- Proven circuitry
- Standard octal (8 pin), magnal (11 pin) plug-ins or 4.75 mm (.187") blade terminal mountings
- Fixed or variable time adjustment

- Optional remote time adjustment
- Timing ranges from 0.1 to 1000 seconds standard (special time settings and ranges up to 72 hours also available)
- 0.1% Repeat accuracy
- 100% Operational testing before shipping
- **91** 91

072816

SPECIFICATIONS

Input Voltages: VAC: 24, 120, 230, 50/60Hz

VDC: 12, 24

Special AC or DC voltages available

Operating Voltage: ±20% of nameplate voltage

Relay Contact Ratings: 5 amp DPDT,

10 amp DPDT Optional

Repeat Accuracy: ±0.1% under fixed operating

conditions

Reset Time: 50 milliseconds

Tolerances: *Fixed*: ±10%, *Optional*: ±5%, ±1%

Variable: +20%, -0, *Optional:* +10%, -0%

Life Expectancy:

Mechanical: 1 million operations Electrical: Up to 100,000 operations at

full current load

Protection:

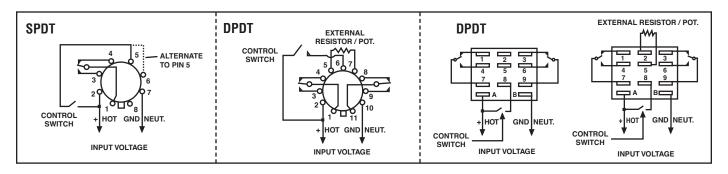
Polarity Protection: All DC units have reverse polarity protection. Transient Protection: 25 joules

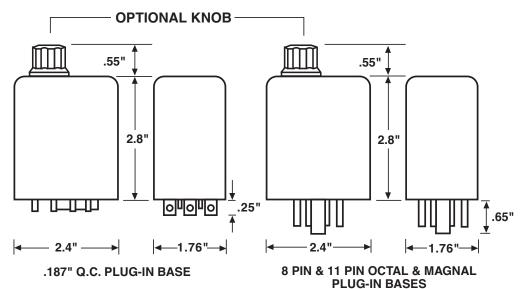
Temperature Ranges:

Storage: -40°C to +85°C *Operating:* -25°C to +65°C

Housing Material: High-impact, UL-approved black Lexan

BASIC WIRING AND DIMENSIONS





072816

OPTIONS SELECTION

Mode of Operation	Series	Input Voltage	Examples of Time Ranges	Tolerance	Time Adjust. Method	Base Style	Options
Delay On Break with Isolated Cntrl. Sw. or Input Volt. Cntrl. Sw.	TNML	1 120 VAC 2 230 VAC 3 24 VAC 4 24 VDC 7 12 VDC 8 SPECIAL AC 9 SPECIAL DC	VARIABLE TIME PERIODS 0001	X Standard (Fixed: ±10% Variable: +20% -0%) E Optional (Fixed, ±5%) F Optional (Fixed, ±1%) G Optional (Adjust.: +10%, -0%)	A Variable knob on timer B Variable with external potentiometer AOT supplied C Factory-fixed time D Fixed time with customer supplied resistor	1 8 Pin Round Octal Base 2 11 Pin Round Magnal Base 3 11 Pin Spade .187 Quick Connect	X Standard 5 amps H 10 amps (8 amps UL Recognized for USA and Canada.)

EXAMPLE TNML 3 0010 X A 1 H

This is a "TN" series timer, Delay On Break, 24 volt AC, 10 second variable time period (standard tolerance), with adjustment knob on timer, 8 pin octal base, 10 amp relay.

Specifications subject to change without notice.

