Timing Mode: **DELAYED INTERVAL** Category: **TIMER WITH RELAY**

Series: **TGCL**

CUBE RELAY, DUAL ADUSTABLE



PELCO COMPONENT TECHNOLOGIES • 855 227 3526



TGCL Timers

TGCL series Cube Relay Delayed Interval Dual Adjustable Off/On timers are a unique combination of solid-state timing circuitry with a relay output in a compact cube configuration.

The time delay for both the "Off" cycle and the "On" cycle can be individually adjusted.

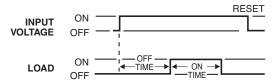
These timers offer the many advantages of a relay output and provide the same functional performance as plug-in relay timers, but at a significant cost savings.

Timing Mode

Application of input voltage to the timer starts the "Off" time delay. At the end of the "Off" time delay, the "On" time delay starts, and the relay is energized.

At the end of "On" time delay, the relay is de-energized.

Removal of the input voltage resets the timer.



FEATURES

- High current-carrying capacity up to 10 amps
- 100% Load isolation
- No leakage in N.O. position
- No heat sinking required
- Available in any time delay periods required
- Digital CMOS timing

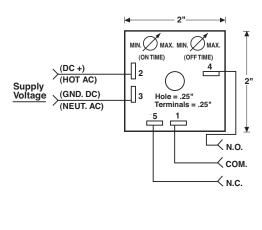
- Transient protected
- No minimum load required
- Totally encapsulated for protection from harsh environments
- 100% Operational testing before shipping
- **71**

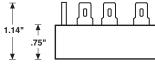




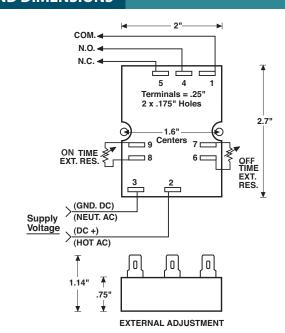
■ RoHS compliant

BASIC WIRING AND DIMENSIONS









SPECIFICATIONS

Input Voltage: VDC: 12, 24, or 48

VAC: 24, 48, 120, or 230, 50/60Hz Special AC or DC voltages available

Time Delay: Timing Mode: Delayed Interval

Type: Digital CMOS

Time Range: 0.5 second to 24 hours
Time Adjustment: Variable, with adjustments

on timer, or terminals for external resistors

or potentiometers

Repeatability: ±0.5%

Setting Accuracy: *Variable time ranges:*

+15% -5% max. time, -10% min. time Fixed time periods: ±10% of nominal time

Reset/Recycle Time: 250 milliseconds

Initiate Time: 6 milliseconds or less

Life Expectancy:

Mechanical: 20 million operations

Electrical: 100,000 operations at maximum load

Protection: Polarity Protection: All DC units have

reverse polarity protection

Transient Protection: 18 joules

Dielectric Strength: 1800V RMS 60Hz

Temperature Ranges:

Storage: -40°C to +85°C Operating: -25°C to +65°C

Physical Data:

Mounting: Surface with one #8 screw or

two #6 screws

Connection & Termination: 0.25" quick connects

OPTIONS SELECTION

072816

Mode of Operation	Series	Input Voltage	Examples of Time Ranges	Time Adjustment Method	Relay Output Form	Options
Delayed Interval (Dual Adjustable)	TGCL	1 120 VAC 2 230 VAC 3 24 VAC 4 24-28 VDC 5 48 VAC 6 48 VDC	VARIABLE TIME PERIODS 0001 0.5 to 1 sec. 0010 .1 to 10 sec. 0100 1 to 100 sec. 1000 10 to 1000 sec. Any range up to 24 hours available.	Variable, integral, adjustments on timer. Variable, external, knobs remote. Fixed, internal, time.	1 SPDT 2 SPST	H 10 Amps
		7 12 VDC 8 Any in between AC voltage (specify) 9 Any in between DC voltage (specify)	FIXED TIME PERIODS Specify time in full seconds or hours followed by the letter "S" or "H" and the decimal amount of the main time unit. Examples: 5S5 is 5.5 secs 5H5 is 5.5 hours	D External resistors.		

EXAMPLE

TGCL 1 0010/0010 CC 2 H

TGCL, 120 VAC, 10 seconds On Delay, 10 seconds interval, both fixed SPST

Specifications subject to change without notice.

