Timing Mode: REPEAT CYCLE, ON/OFF


Category: TIMER WITH RELAY

Series: **TGKA**

CUBE RELAY, 10-30 AMPS



PELCO COMPONENT TECHNOLOGIES • 855 227 3526



TGKA Timers

TGKA series Cube Relay Repeat Cycle On/Off timers are a unique combination of solid state timing circuitry with a relay output in a compact 2" x 2" configuration. They have equal "On" and "Off" times.

These timers offer the many advantages of a relay output and provide the same functional performance as plug-in relay timers, but at significant cost savings.

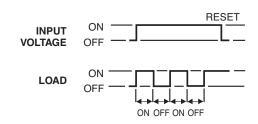
Timing Mode

Application of input voltage to the timer starts the "On" time delay, and energizes the load.

At the end of the "On" time delay, the load is de-energized, and the "Off" time delay starts.

At the end of the "Off" time delay, the load is again energized, the timer returns to the "On" time delay, and the cycling continues as long as input voltage is applied.

Removal of the input voltage resets the timer.

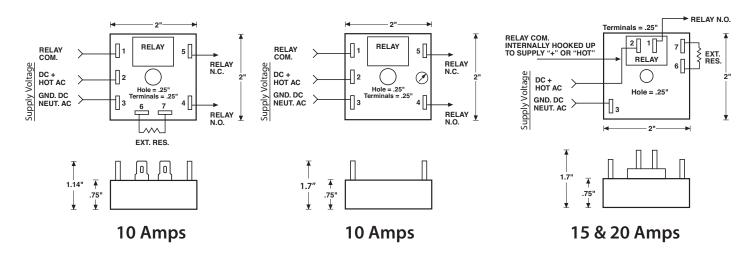


FEATURES

- High current-carrying capacity up to 30 amps
- 100% Load isolation
- No leakage in N.O. position
- No heat sinking required
- Available in any time delay period required
- Digital CMOS timing
- Transient protected

- No minimum load required
- Totally encapsulated for protection from harsh environments
- 100% Operational testing before shipping
- **R B R**
- RoHS compliant

BASIC WIRING AND DIMENSIONS



SPECIFICATIONS

072816

Input Voltage: *VDC*: 12, 24-28, or 48

VAC: 24, 48, 120, or 230, 50/60Hz

Optional: Any in-between AC or DC voltage

Time Delay:

Timing Mode: Repeat Cycle On/Off

Type: Digital CMOS

Time Range: 0.1 second to 24 hours

Time Adjustment: Factory-fixed time period;

variable, with knob on timer, or terminals for external resistor

or potentiometer

Repeatability: ±0.5%

Setting Accuracy: Fixed time period: ±10% of nominal time;

±1% optional *Variable time range:*

+15% -5% max. time, -10% min. time

Reset/Recycle Time: 25 milliseconds **Initiate Time:** 6 milliseconds or less

Life Expectancy:

Mechanical: 20 million operations Electrical: 100,000 operations

Protection:

Polarity Protection: All DC units have reverse

polarity protection Transient Protection: 18 joules Dielectric Strength: 1800V RMS 60 Hz

Temperature Ranges:

Storage: -40°C to +85°C Operating: -25°C to +65° C

Physical Data:

Mounting: Surface with one #8 screw

Connection & Termination: 0.25" quick connects

OPTIONS SELECTION

Mode of Operation	Series	Input Voltage	Examples of Time Ranges	Time Adjustment Method	Relay Output Form	Options
Repeat- Cycle On/Off	TGKA	1 120 VAC 2 230 VAC 3 24 VAC 4 24-28 VDC 5 48 VAC 6 48 VDC 7 12 VDC 8 Any in between AC voltage (specify) 9 Any in between DC voltage (specify)	VARIABLE TIME PERIODS 0001 .1 to 1 sec. 0010 .1 to 10 sec. 0100 1 to 100 sec. 1000 10 to 1000 sec. Any range up to 24 hours available FIXED TIME PERIODS Specify time in full seconds or hours followed by the letter "S" or "H" and the decimal amount of the main time unit. Examples: 5S5 is 5.5 seconds 5H5 is 5.5 hours	 A Variable, integral, knob on timer. B Variable, external, knob remote. C Fixed, internal, factory set. D Fixed, external, resistor remote. 	1 SPDT 2 SPST (N.O.) 3 SPST (N.C.) *4 DPDT	 H 10 Amps JN 15 Amps (1.0 HP) J 20 Amps (1.5 HP) Z 30 Amps

Specifications subject to change without notice.

